






Outdoor Adventure Skills by Topic

Camping Skills, Stages 1-5 by topic

	Leadership	Gear	Food	Safety	Environment	Tent	Fire	Adventures
	1.2 I can follow directions while at camp.	1.3 I can help pack a bag for camp. 1.4 ... keep my camping gear neat & tidy. 1.5 ... care for my basic personal gear on an overnight camp.		1.6 I can explain ... buddy system at camp. 1.7 I can describe the different emergency services in the camp ... & how to call them.		1.8 I can set out my sleeping area for good night's sleep at camp.	1.1 I can collect small sticks for a campfire	1.9 I have spent one (1) night at camp.
	2.1 I can explain the importance of following directions at camp.	2.2 I can list what personal gear to bring on an overnight camp. 2.3 ...look after all my personal gear ... 2.4 ...explain what clothing to bring on overnight camp.	2.5 I can explain ... Canada's Food Guide at camp and help to plan a nutritious meal. 2.6 I can describe safe food handling and hygiene at camp. 2.7 I can help prepare food for cooking at camp and be safe ...		2.8 I can get help if someone is hurt while at camp.	2.9 I can identify the main parts of a tent. 2.10 I can help pitch a tent at camp.	2.11 I behave safely around fires at camp. 2.12 ... identify and explain the elements of the fire triangle .	2.13 ... two (2) nights in a tent at camp.
	3.1 I can help others learn about camping.	3.2 I can audit my personal gear for camp. 3.3 ... pack a bag for camp.	3.4 ... plan ... balanced meal ... 3.5 ... demonstrate how to store food ... 3.6 ...assist in cooking a meal ... 3.7 ... be safe while cooking at camp.	3.8 I can demonstrate first aid treatment for a minor cut ... prevent infection ...	3.9 I can get a weather forecast for a camp. 3.10 ... describe how weather can affect our camp. 3.11 ... discuss 7 principles of Leave No Trace .	3.12 I can show how to pitch a tent (with help ...	3.13 ... a hot drink on a campfire at camp. 3.14 ... clean up a fire area after camp	3.15 ... seven (7) nights at camp.
	4.1 I can demonstrate shared teamwork ...	4.2 I can list the personal gear ... 4.3 ... show how to use group gear ... 4.4 ... show proper use, care and maintenance of group gear during and in between camps. 4.5 ... use basic camp tools safely.	4.6 I can store and cook food safely at camp.	4.7 I can demonstrate how to treat cuts and minor burns and prevent infection ...	4.8 ... explain ... 7 principles of Leave No Trace while at camp.	4.9 I can find the best place to pitch a tent ... and explain my reasoning. 4.10 ... assist pitching tent with my team at camp.	4.11 I can demonstrate safe practices around fires and cooking equipment to minimize the risk of burns, scalds and other injuries.	4.12 ... twelve (12) nights at camp.
	5.1 ... organization of 2 camps ... 5.2 ... planning a camp program of activities.	5.3 I can show the personal gear needed for an overnight lightweight camp. 5.4 ... explain how the type of camp / choice of equipment ... 5.5 ... maintain & store tools ... 5.6 ... teach ... what to pack ...	5.7 I can plan a balanced menu ... with a team. 5.8 ... use different cooking methods / fuel	5.9 ... prepare for and help prevent heat-, cold- and sun-related injuries ...	5.10 I can describe the weather forecast and record the weather for ... camp.	5.11 I can pitch a variety of tents and shelters. 5.12 ... to secure tents ... 5.13 ... suitable location for standing/ lightweight camp. 5.14 ... best layout .. campsite and explain my reasoning.	5.15 ... light, maintain and use a fire to cook a balanced meal at camp.	5.16 ... 18 nights at camp.

Edited for brevity. Be sure to consult the official documentation scouts.ca/scoutinglife/wp-content/uploads/oas/camping-skills-en.pdf as well as the complete wiki references wiki.scouts.ca/en/Camping_Skills and wiki.scouts.ca/en/Camping_Skills_by_Topic.